# Relationships between macroinfaunal invertebrates and physicochemical factors in two sandy beaches of Patagonia

MARÍA MARTHA (PITU) MENDEZ, EVANGELINA SCHWINDT AND ALEJANDRO BORTOLUS

Grupo de Ecología en Ambientes Costeros, Centro Nacional Patagónico (CENPAT-CONICET), Boulevard Brown 2915 (U9120ACD) Puerto Madryn, Argentina

The interest in the knowledge of the ecology of soft-sediment communities is increasing due to the importance that these environments pose to ecologists and environmentalists. However, the ecology of Argentinean sandy beaches is almost unknown, in spite of being relatively common landscapes. In this work we describe and compare the macroinfaunal assemblages in the two largest sandy beaches within the Monte León National Park, the first marine-coastal park of Argentina. Macrobenthic samples were collected and environmental descriptions were performed by quantifying and comparing the organic matter content, grain size distribution and depth of the substratum available for macroinfaunal colonization. Results show that polychaetes and crustaceans are the dominant taxa and that the two beaches differ in the physicochemical characteristics, suggesting that a relation between the benthic fauna and physicochemical factors exists. Although they appeared similar at the landscape scale in preliminary visual surveys, the geomorphological differences between habitats are likely to drive strong differences in the structure of the macroinfaunal assemblages. The monitoring of visible landscape features is likely to undermine the efficiency of protection and managing strategies if not complemented by geomorphological and ecological surveys of less visible ecosystem variables.

Keywords: sandy shores, conservation, macroinfauna, organic matter content, grain size distribution

Submitted 17 March 2009; accepted 7 July 2009; first published online 19 October 2009

### INTRODUCTION

In past decades, interest in the protection of natural environments has increased markedly worldwide (Mittermeier et al., 2002). Because natural ecosystems are increasingly vulnerable to environmental degradation, the protection of particular areas has become essential to the conservation of cultural and natural resources (IUCN, 1994; Mittermeier et al., 2002; Bortolus & Schwindt, 2007). For more than 60 years, a system of protected areas in Argentina has evolved in diverse ways, including the design of appropriate regulations, geographical delimitations and management coordination (Administración de Parques Nacionales, 2007). Currently, Argentina contains more than thirty national parks, in addition to numerous reserves of varying hierarchy. These and other places in the country are home to charismatic species under strict protection. The Monte León National Park, created in 2004 and located in the south-east of Santa Cruz province, is the first continental Marine-Coastal Park of Argentina. Monte León has ~60,000 hectares of Patagonian steppe throughout 48 km of coast, and its intertidal zone contains a great variety of environments such as cliffs, rocky shores, mudflats and sandy beaches (Bortolus et al., 2006).

Sandy beaches are dynamic systems in terms of their geomorphology, sediment characteristics and wave energy (McLachlan,

1983, 1988). In comparison to hard-bottom intertidal environments like rocky shores, organisms living in sandy beaches have the ability to explore a third physical dimension, the depth. Because the animals of sandy shores are able to burrow into the substratum, their zonation patterns are often less apparent than those of animals on rocky shores, and physical and biological constraints are usually reduced (Pearson, 2001). The infauna inhabiting soft-sediment environments can avoid thermal stress by burying themselves into the sediment, and competition does not represent an important restriction because the space is not usually a limiting resource (Lenihan & Micheli, 2001). Since primary production is not a critical process in sandy beaches (Brown & McLachlan, 1990), these systems receive frequent inputs of nutrients from the phytoplankton in the adjacent water and from particulate organic matter derived from the land and adjacent intertidal habitats (Brown & McLachlan, 1990). The dominant organisms in sandy beaches are polychaetes, bivalves, and crustaceans (principally amphipods, decapods and isopods; Dexter, 1992) and species richness is usually low in comparison to other intertidal environments (Stephenson, 1999). The species composition and abundance patterns of the benthic macroinfauna are commonly driven by the physicochemical and biological characteristics of the sediment (e.g. organic matter content and grain size distribution; McLachlan, 1983, 1988; Jaramillo & McLachlan, 1993). The infauna needs certain combinations of these characteristics to survive in any sediment and, in turns, these species are able to modify the sediment according to their needs (Constable, 1999; Lenihan & Micheli, 2001).

A variety of reasons justify the increase of interest in the knowledge of the fauna of sandy beaches. For example, many species have direct economic importance; such is the case with crustaceans and molluscs used for human consumption or as bait in fisheries. Also, polychaetes represent a very wealthy feed source for other organisms, principally fish, crustaceans and seabirds. Furthermore, polychaetes and peracarids are links in the trophic webs of a variety of subtidal species that represents important fisheries and tourism resources (e.g. squids, bivalves and seabirds). Different studies have demonstrated the importance of the utilization of benthic communities of sandy beaches as indicators of environmental quality (Tsutsumi, 1990; Pocklington & Wells, 1992; Elías et al., 2001). In spite of this, little research has been conducted on these environments along the Argentinean coastline, where they are relatively common (Escofet, 1983; Seeliger, 1992; Zaixso et al., 1998; Pastor, 2000; Boschi & Cousseau, 2004). In this work we describe and compare the macroinfaunal assemblages of the two largest sandy beaches of Monte León National Park, Patagonia, Argentina. Specifically we studied: (a) the diversity and abundance of the macroinfauna; and (b) the organic matter content, grain size distribution and the depth of the sediment.

### MATERIALS AND METHODS

### Study site

The study was performed on two beaches during May and November 2006 in order to contrast the cold and warm

seasons of the year. The beaches were named Isla Monte León (hereafter IML, 50°20'40.7"S 68°52'39"W) and El Arco (hereafter EA,  $50^{\circ}22'53''S$   $68^{\circ}55'32.2''W$ ; Figure 1). These sites were selected because they are the largest sandy beaches in the Park and they look similar at the landscape scale, allowing for site replication. According to Defeo & McLachlan (2005) the two intertidals studied are classified as dissipative beaches. However, after the first geomorphological survey we found these two beaches were different. Therefore, we decided to sacrifice site replication on behalf of a better description of inter-site variability. The major contrast between these two beaches is that in EA the sandy sediments lay on top of an old wave cut platform, with channels of approximately 0.10 to 2 m deep that create two different habitats for the macroinfauna that we named the 'deep' (i.e. inside the channels) and 'shallow' (i.e. outside the channels,  $\leq$  0.10 m deep) zones (Figure 1). Samples in IML were obtained at two zones defined as the upper ('high') and lower ('low') half of the elevation gradient covered by the intertidal. Samples from EA beach were taken in the deep and shallow zones and from IML in the high and low zones (Figure 1).

## Abundance and diversity of the macroinfauna

In order to estimate diversity and species density, ten samples were collected from each of the four zones by using a metal core (diameter: 20 cm, depth: 25 cm; volume:  $0.00785 \text{ m}^3$ ). Cores were separated into three vertical fractions (0 to 5 cm, 5 to

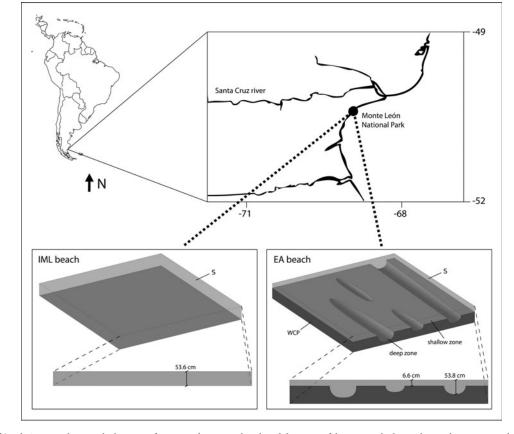


Fig. 1. Map of South America showing the location of Monte León National Park and the zones of the sites studied. Numbers indicate average depths in each zone. WCP, wave cut platform; S, sediment.

10 cm and 10 to 25 cm), and then sieved through a 0.5 mm mesh. All the samples collected were interspersed (*sensu* Hurlbert, 1984) within each zone and through the entire study sites. The organisms retained in the mesh were fixed in 4% formalin and preserved in 70% ethanol. In the laboratory, all organisms were identified to the lowest taxonomic level possible under a dissecting stereo microscope (80×). Values of the Shannon diversity index (Shannon & Weaver, 1949) were calculated for each sample plot. Also, density values (individuals  $\times$  m<sup>-3</sup>) of the species found were calculated to determine dominant species (i.e. species that represented more than 20% of the entire density for each beach).

Since the two beaches of the study were different in their topography, each beach was described and compared separately. Differences in diversity between beaches in both seasons were evaluated with a two-way fixed ANOVA (Zar, 1999). In IML beach, seasonal differences in diversity between zones and depths were tested with a three-way fixed ANOVA. In EA beach, seasonal differences in diversity between zones were evaluated with a two-way fixed ANOVA. Subsequently, a one-way fixed ANOVA was performed for the deep zone for each season to evaluate differences in diversity among depths. Further, seasonal variations between zones and depths in dominant species density in IML beach were evaluated with a three-way fixed ANOVA. However, for EA beach, seasonal variations in dominant species density among depths in the deep zone were evaluated with a two-way fixed ANOVA. If the dominant species was concentrated (i.e. more than 75% of the entire density) in a given depth, a two-way fixed ANOVA (season and zone) was performed. When assumptions of homoscedasticity or normality were not met, data were transformed using a square root transformation. Vouchers of the identified invertebrates were stored at CENPAT.

### Organic matter content, grain size and sediment depth

In order to determine the organic matter content, ten sediment samples were collected at each zone with the same sampling design described above (OMC, diameter: 3.5 cm, depth: 25 cm; volume: 240 cm<sup>3</sup>). In addition, one sample for standard mechanical-sieving grain analysis (diameter: 6 cm, depth: 25 cm; volume: 706 cm<sup>3</sup>) was obtained. Also, ten values of maximum depth of the sediment column were obtained at each zone. OMC was determined from the samples combusted individually at 450°C for 4 hours, obtaining ash-free dry weight. Grain size distribution was determined by sieving the samples through a series of screens with five different mesh openings ranging from 1000 to 62  $\mu$ m. Sediment samples were previously processed following Carver (1971).

In IML beach, seasonal differences in OMC between zones were evaluated with a two-way fixed ANOVA. Differences between seasons were evaluated with a *t*-test. In EA beach, seasonal differences in OMC between zones were evaluated with a two-way fixed ANOVA. Then, for the deep zone a two-way fixed ANOVA was performed to evaluate seasonal differences in OMC among depths. Seasonal differences were evaluated, separately, with *t*-tests. Additionally, differences in the values of sediment column depth were evaluated with independent *t*-tests.

### RESULTS

### Abundance and diversity of the macroinfauna

A total of 30 taxa of macroinfaunal invertebrates were found at the beaches studied (Table 1). The diversity of macroinfauna was higher in IML than in EA (F = 219.1, df = 36,  $P = 7 \ 10^{-17}$ ; Figure 2). Differences between seasons were not found (F = 0.78, df = 36, P = 0.38). In IML, differences in diversity between seasons or zones were not found (F<sub>season</sub> = 0.5, df = 108, P = 0.48, F<sub>zone</sub> = 0.64, df = 108, P = 0.42). However, the 0-5 cm depth presented the highest diversity (F = 74.97, df = 108,  $P = 3.8 \ 10^{-21}$ ; Figure 2). Similarly, at EA, differences in diversity between

Table 1. Taxonomic list of the organisms observed. EA, El Arco beach;IML, Isla Monte León beach; n.i., not indentified. Numbers indicateaverage density (ind  $\cdot$  m<sup>-3</sup>) for each taxa.

Principal	Species	Sandy beach	
taxonomic group		EA	IML
Polychaeta			
Arenicolidae	Abarenicola assimilis Ehlers, 1897	5439	
Capitellidae	Capitella 'capitata' (Fabricius, 1780)	914	
Goniadidae	Goniada sp.	4	28
Lumbrineridae	Lumbrineris cingulata Ehlers, 1897		4
Maldanidae n.i.		39	
Nepthyidae	<i>Aglaophamus polyphara</i> (Schmarda, 1861)	98	311
Oenonidae	Notocirrus virginis (Kinberg, 1865)		4
Onuphidae	Kinbergonuphis dorsalis Ehlers, 1897		4
Opheliidae	Travisia sp.	11	4
Orbiniidae	Scoloplos sp.	4	283
Paraonidae	Paraonides sp.		1053
Spionidae	Spiophanes bombyx (Claparède, 1870)	276	2427
Amphipoda			
	Ampithoe sp.	16	9
	<i>Microphoxus cornutus</i> (Schellenberg, 1931)		356
	Monoculopsis vallentini Stebbing, 1914	24	42
	Phoxocephalopsis gallardoi Barnard & Clark, 1984	31	1848
	Stephensenia haematopus Schellenberg, 1928	11	924
	Tryphosites sp.		213
Isopoda			
	<i>Exosphaeroma</i> sp.	4	18
	Edotia spp.	137	117
	Ischyromene eatoni (Miers, 1875)	10	
	<i>Macrochiridotea robusta</i> Bastida & Torti, 1969		40
	Macrochiridotea stebbingi Ohlin, 1910		104
	Serolis (Serolis) paradoxa (Fabricius, 1775)	58	
Cumacea n.i.		11	8
Stomatopoda	<i>Heterosquilla polydactyla</i> (von Martens, 1881)		4
Copepoda n.i.			4
Mysida n.i.		4	
Holothuroidea n.i.		4	
Nemertea n.i.			27

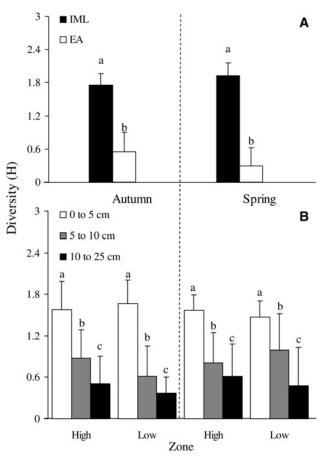


Fig. 2. Average Shannon diversity index (H, +SD) in sandy beaches (A) of IML (black) and EA (white) and for different zones at IML beach (B) for different depths: 0 to 5 cm (white), 5 to 10 cm (grey) and 10 to 25 cm (black). Identical letters indicate no statistically significant differences.

seasons and zones were not found ( $F_{season} = 0.96$ , df = 36, P = 0.33,  $F_{zone} = 0.24$ , df = 36, P = 0.62). However, at the deep zone, the 0-5 cm depth presented the highest diversity in spring (F = 6.59, df = 27, P = 0.005). In autumn, no differences in diversity among depths were found (F = 0.52, df = 27, P = 0.6; Figure 3) for the deep zone.

At IML the dominant organisms were the polychaete *Spiophanes bombyx* (31.09% of the entire macroinfaunal density) and the amphipod *Phoxocephalopsis gallardoi* (23.68% of the entire macroinfaunal density). The density of the polychaete *S. bombyx* was higher in autumn than in spring and, for both seasons, density was higher at the low zone than at the high zone ( $F_{season} = 11.83$ , df = 108, P = 0.0008;  $F_{zone} = 13.82$ , df = 108, P = 0.0003). Also, the density was lowest at the 5–10 cm depth (F = 4.11, df = 108, P = 0.02; Figure 3). The density of the amphipod *Phoxocephalopsis gallardoi* in the 0–5 cm depth did not show significant differences among seasons or zones ( $F_{season} = 1.17$ , df = 36, P = 0.29;  $F_{zone} = 1.55$ , df = 36, P = 0.22; Figure 3).

At EA, the polychaete *Abarenicola assimilis* was the dominant organism (76.64% of the entire macroinfaunal density). This species was absent in the shallow zone and in the deep zone, and its density was higher in spring than in autumn. For both seasons, density was highest in the 5-10 cm depth ( $F_{season} = 14.71$ , df = 54, P = 0.0003,  $F_{depth} = 4.06$ , df = 54, P = 0.023; Figure 3).

### Organic matter content, grain size and sediment depth

At IML, OMC did not show significant differences between seasons (t = -1.35, df = 118, P = 0.18). In autumn, OMC did not show significant differences between zones (F = 0.06, df = 54, P = 0.81). However, in spring OMC was highest at the high zone (F = 9.61, df = 54, P = 0.003). For both seasons, OMC did not show significant differences among depths ( $F_{autumn} = 0.24$ , df = 54, P = 0.78,  $F_{spring} = 0.22$ , df = 54, P = 0.8). At EA, OMC was higher in spring than in autumn (F = 30.23, df = 36,  $P = 3.2 \text{ 10}^{-6}$ ) and no differences between zones were found (F = 1.8, df = 36, P = 0.19). In the deep zone, OMC was highest in the 10-25 cm depth and also OMC was highest in spring ( $F_{depth} = 10.34$ , df = 54, P =0.00016,  $F_{season} = 86.91$ , df = 54,  $P = 7.7 \ 10^{-13}$ ). Finally, when the beaches were compared, the OMC was always significantly higher at EA than IML for both seasons at all depths (Table 2; Figure 3).

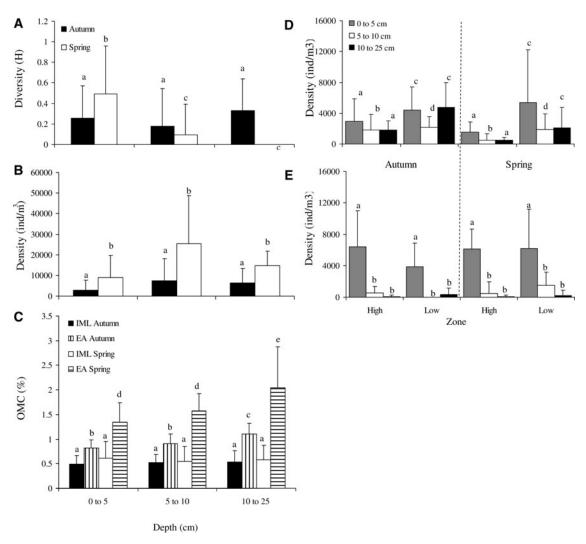
Grain size distribution was different in the beaches studied. The percentages of the sediment fractions were similar in the different zones and depths at each beach, thus they were pooled by beach and season. Fine-sand fraction dominated the IML beach while the EA was characterized by very fine sand deposits (Figure 4) for both seasons.

The sediment column at the high zone at IML was deeper than the low zone in autumn (t = 3.55, df = 18, P = 0.002). However, no significant differences were found in spring (t = -0.5, df = 18, P = 0.62). Also, the depth at the high zone in autumn was higher than in spring (t = 2.4, df = 18, P = 0.02, Figure 4). At EA, the depth at the deep zone was higher than at the shallow zone in both seasons ( $t_{autumn} =$ 15.18, df = 18,  $P = 1 \ 10^{-11}$ ;  $t_{spring} = 10.14$ , df = 18,  $P = 7.2 \ 10^{-9}$ ). Also, deep zone depths were higher in autumn than in spring (t = 2.89, df = 18, P = 0.01, Figure 4). No significant differences in the depth of the shallow zone between seasons were found (t = 1.22, df = 18, P = 0.24, Figure 4).

### DISCUSSION

The two sandy beaches we studied had different macroinfaunal assemblages and physicochemical characteristics in the sediment that tended to mask non-visible ecological patterns below ground. We found that the IML beach had higher species diversity, lower OMC, coarser sand, and the depth of the sediment column was highly homogeneous throughout the beach. In comparison with IML, the EA beach had lower species diversity, higher OMC, finer sands and a deeper sediment column. Therefore, despite the visual similarity in appearance of these two coastal environments at the landscape scale, they provide distinct habitats to local macroinfaunal assemblages.

Polychaetes, bivalves and crustaceans are usually considered the most common taxa in sandy beaches (Dexter, 1992; Stephenson, 1999), and our results agreed with this. The dominant groups in our study sites were polychaetes and crustaceans, while nemerteans and holothurians were less common (Table 1). The variation in relative abundance of these groups could be influenced by few specific habitat characteristics within each beach. In soft-sediment systems, physical and biological factors play a crucial role in the timing of species survival (Jaramillo *et al.*, 2001; Lenihan &



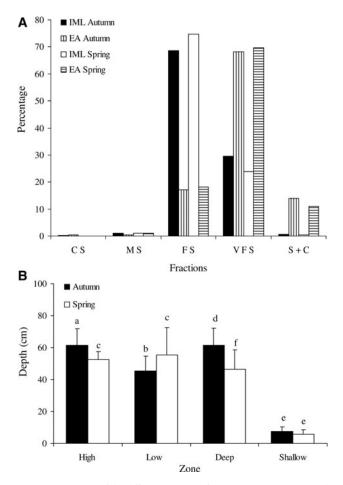
**Fig. 3.** Average Shannon diversity index (H, +SD, A) and average density of the polychaete *Abarenicola assimilis* (+SD, B) for different depths in the deep zone at EA beach in autumn (black) and spring (white). Average percentage OMC (+SD, C) for IML in autumn (black), EA in autumn (vertical lines), IML in spring (white) and EA in spring (horizontal lines). Average density of the polychaete *Spiophanes bombyx* (+SD, D) and average density of the amphipod *Phoxocephalopsis gallardoi* (+SD, E) for different depths: o to 5 cm (white), 5 to 10 cm (grey) and 10 to 25 cm (black) at IML beach. Identical letters indicate no statistically significant differences.

 Table 2. Results of the *t*-tests evaluating differences in the OMC between beaches at different depths for the two seasons.

	Autumn			Spring		
	t	df	Р	t	df	Р
o to 5 cm 5 to 10 cm 10 to 25 cm	-6.10 -5.73 -6.58	38 28 28	$4.1 \ 10^{-7} \\ 3.8 \ 10^{-6} \\ 3.9 \ 10^{-7}$	-6.23 -8.46 -11.91	38 28 28	$2.7 \ 10^{-7} \\ 3.3 \ 10^{-9} \\ 1.8 \ 10^{-12}$

Micheli, 2001), such as determining the availability of critical resources (i.e. food or oxygen) and affecting the animal mobility. However, the infauna is no longer considered a passive member of the environment conditioned by physical factors, as it has been demonstrated to possess the capacity to modulate and alter its habitat (Woodin, 1999). Within this context, different authors (e.g. Wells, 1962; Fauchald & Jumars, 1979) reported the deposit-feeder polychaete *Abarenicola assimilis* usually appears positively associated with the amount of organic matter in the substratum (Fauchald & Jumars,

1979). Accordingly to this, we found that A. assimilis was the dominant organism at EA beach, where we found the highest values of OMC. Moreover, we found that the density of A. assimilis in the beach was highest in spring, when OMC was also highest. However, the absence of A. assimilis in the shallow zone of EA beach, where the OMC was similar to that in the deep zone, may be due to the very low depth reached by the sediment column (average 6.5 cm). Abarenicola assimilis is a relatively large species in comparison to other local polychaetes (approximately 10 cm in length), and with a high mobility that continually displaces sediment, building complex gallery systems (Wells, 1962). It has been postulated that these kinds of activities may inhibit or prevent the establishment of other species with a lower capacity for movement (Fauchald & Jumars, 1979; Hall, 1994). Our results suggest that this process may be occurring in EA beach where A. assimilis is virtually the only species present while the amphipods and isopods observed in IML beach were absent. However, experimental research is needed to properly evaluate this mechanistic hypothesis.



**Fig. 4.** Percentages of the different grain size fractions (A) (CS, coarse sand; MS, medium sand, FS, fine sand; VFS, very fine sand; S + C, silt + clay) for IML in autumn (black), EA in autumn (vertical lines), IML in spring (white) and EA in spring (horizontal lines). Average depth of the sediment column (+SD, B) for autumn (black) and spring (white) in IML and EA. Identical letters indicate no statistically significant differences.

Community and population patterns of distribution and abundance of infauna in sandy beaches have been assumed to be principally controlled by physical factors such as sediment composition (McLachlan, 1983, 1988; McLachlan et al., 1993; Defeo et al., 1997). Although the relationship between grain-size distribution and the abundance of infauna may not always be identical (Hall, 1994), it is likely that food availability negatively relates to grain size, which may indirectly shape or affect the abundance of infaunal organisms. This is because in general, as grain size increases, deposit feeders need to process a greater amount of sediment to obtain a given amount of food (Wells, 1962; Fauchald & Jumars, 1979). Our results agree with this idea in IML beach, where grain size was associated to higher number of species with different feeding biology, such as the carnivorous polychaetes Aglaophamus polyphara and Goniada sp. (Fauchald & Jumars, 1979). The species of amphipods we found were concentrated within the top 5 cm of sediment, independently of the grain size, probably because their feeding behaviour occurs exclusively in the sediment/water boundary. These infaunal organisms live in superficial burrows they dig to avoid desiccation stress and also to lower predation risks (Pearson, 2001). The results of our study strongly suggest that the combination of physical and

biological factors, such as grain size, depth of the column of sediment and destabilization of the substratum by organisms like *A. assimilis*, are responsible for the distribution of species found in these beaches.

In conclusion, our results suggest that sandy beaches with different physicochemical characteristics are associated with different macroinfaunal assemblages. Although they may appear similar at the landscape scale in preliminary visual surveys, the geomorphological differences we found between habitats are likely to drive strong differences in the structure of these assemblages. However, although the observed patterns confirmed those within the scientific literature (e.g. McLachlan et al., 1993; Defeo et al., 1997; Jaramillo et al., 2001), specific experimental research is needed to evaluate and identify the causal processes shaping this ecological pattern. Our results show that environmental similarities at the landscape scale may mask important differences in faunal assemblages. Environmental managers in Marine Protected Areas (MPAs) should consider this with special care before designating a given area as intangible or highly sensitive by using visual criteria. Considering that some components of the fauna (e.g. polychaetes Capitella 'capitata' and Spiophanes bombyx) are important indicators of environmental integrity, the selection and preservation of the appropriate sandy beach must be a top priority. Therefore, it is recommended that the designation of sites with different restriction categories inside the MPAs, like Monte León National Park, should include the description of geomorphological variability and other habitat characteristics along with the floral and faunal taxonomy and the standard ecological descriptions.

### ACKNOWLEDGEMENTS

We thank Emilia Diez, Agustina Ferrando, Elena Gómez Simes, Lobo Orensanz and Berenice Trovant for their help with taxonomic identification; Pablo Bouza and Lina Videla for their guidance with sediment analysis, Lucho Zanetta for his patience with Figure 1, Sarah O'Neal for her corrections to the language and the entire 'Leones Group' for their kind help and support in the field. Alejandro Bisigato, P. Bouza and Luis Bala improved an earlier version of this manuscript with helpful comments. We are especially grateful to the National Park staff who assisted us so kindly during this study and to the National Park Administration for allowing us to work inside the park. The manuscript was greatly improved by the comments of two anonymous referees. This project was supported by research grant UEP Donación BIRF/GEF TF 028372-AR and Subproyecto PNUD-GEF AB-54. M. Mendez wants to dedicate this work to the Argentinean public education system, for nurturing her academic interest in marine biology.

#### REFERENCES

- Administración de Parques Nacionales (2007) http://www.parquesnacionales.gov.ar.
- **Boschi E.E. and Cousseau M.B.** (2004) *La vida entre mareas: vegetales y animales de las costas de Mar del Plata, Argentina.* Publicaciones especiales INIDEP, Mar del Plata.

435

- Bortolus A., Schwindt E., Mendez M.M., Ortiz N., Ré M.E., Piriz M.L., Elias I., Gosztonyi A.E., Kuba L., Ciocco N., Gagliardini D.A. and Orensanz J.M. (2006) Estudio de Línea de Base y Plan de Monitoreo de la Biodiversidad de los Ambientes Marinos y Adyacentes al Parque Nacional Monte León. Proyecto de Conservación de la Biodiversidad. Administración de Parques Nacionales, 65 pp.
- Bortolus A. and Schwindt E. (2007) What would have Darwin written now? *Biodiversity and Conservation* 16, 337-345.
- **Brown A.C. and McLachlan A.** (1990) *Ecology of sandy shores.* Amsterdam: Elsevier Publishers.
- **Carver R.E.** (1971) *Procedures in sedimentary petrology*. New York: Wiley Interscience Publishers.
- **Constable A.J.** (1999) Ecology of benthic macro-invertebrates in softsediment environments: a review of progress towards quantitative models and predictions. *Australian Journal of Ecology* 22, 452-476.
- Defeo O., Brazeiro A., de Alava A. and Riestra G. (1997) Is sandy beach macrofauna only physically controlled? Role of substrate and competition in Isopods. *Estuarine, Coastal and Shelf Science* 45, 453–462.
- **Defeo O. and McLachlan A.** (2005) Patterns, processes and regulatory mechanisms in sandy beach macrofauna: a multi-scale analysis. *Marine Ecology Progress Series* 295, 1–20.
- Dexter D.M. (1992) Sandy beach community structure: the role of exposure and latitude. *Journal of Biogeography* 19, 59–66.
- Elías R., Bremec C.S. and Vallarino E.A. (2001) Polychaetes from a southwestern shallow shelf Atlantic area (Argentina, 38S) affected by sewage discharge. *Revista Chilena de Historia Natural* 74, 523–531.
- **Escofet A.** (1983) Community ecology of a sandy beach from Patagonia (Argentina, South America). PhD thesis. University of Washington, Washington, USA.
- Fauchald K. and Jumars P.A. (1979) The diet of worms: a study of polychaete feeding guilds. *Oceanography and Marine Biology: an Annual Review* 17, 193–284.
- Jaramillo E. and McLachlan A. (1993) Community and population responses of the macroinfauna to physical factors over a range of exposed sandy beaches in South-central Chile. *Estuarine, Coastal and Shelf Science* 37, 615–624.
- Jaramillo E., Contreras H., Duarte C. and Quijón P. (2001) Relationships between community structure of the intertidal macroinfauna and sandy beach characteristics along the Chilean coast. *Marine Ecology* 22, 323–342.
- Hall S.J. (1994) Physical disturbance and marine benthic communities: Life in unconsolidated sediments. *Oceanography and Marine Biology: an Annual Review* 32, 179–239.
- Hurlbert S.H. (1984) Pseudoreplication and the design of ecological field experiments. *Ecological Monographs* 54, 187–211.
- **IUCN** (1994) Guidelines for Protected Areas Management Categories. IUCN, Cambridge, UK and Gland, Switzerland, Occasional Publications, 261 pp.
- Lenihan H.S. and Micheli F. (2001) Soft-sediment communities. In Bertness M.D., Gaines S.D. and Hay M.E. (eds) *Marine community ecology*. Sunderland, MA: Sinauer Associates, Inc, pp. 253–287.
- McLachlan A. (1983) Sandy beach ecology: a review. In McLachlan A. and Erasmus T. (eds) *Sandy beaches as ecosystems*. The Hague: Dr W. Junk Publishers, pp. 321–380.

- McLachlan A. (1988) Behavioural adaptations of sandy beach organisms: an ecological perspective. In Chelazzi G. and Vannini M. (eds) *Behavioral adaptation to intertidal life*. New York: Plenum Publishing Corporation, pp. 449–475.
- McLachlan A., Jaramillo E., Donn T. and Wessels F. (1993) Sandy beach macrofauna communities and their control by the physical environment: a geographical comparison. *Journal of Coastal Research* 15, 27–38.
- Mittermeier R.A., Mittermeier C.G., Robles-Gil P., Pilgrim J., da Fonseca G.A.B., Brooks T. and Konstant W.R. (2002) Wilderness Earth's last wild places. Mexico: CEMEX.
- **Pastor de Ward C.T.** (2000) Polychaete assemblages in the San José Gulf (Chubut, Argentina), in relation to abiotic and biotic factors. *Marine Ecology* 21, 175–190.
- **Pearson T.H.** (2001) Functional group ecology in soft-sediment marine benthos: the role of bioturbation. *Oceanography and Marine Biology: an Annual Review* 39, 233–267.
- **Pocklington P. and Wells G.P.** (1992) Polychaetes: key taxa for marine environmental quality monitoring. *Marine Pollution Bulletin* 24, 593-598.
- Shannon C.E. and Weaver W. (1949) The mathematical theory of communication. Urbana, Illinois: University of Illinois Press.
- Seeliger U. (1992) Coastal plant communities of Latin America. New York: Academic Press, Inc.
- Stephenson G. (1999) Vehicles impact on the biota on sandy beaches and coastal dunes. A review from a New Zealand perspective. Deptartment of Conservation, Wellington, New Zealand, Occasional Publications, 48 pp.
- **Tsutsumi H.** (1990) Population persistence of *Capitella* sp. (Polychaeta; Capitellidae) on a mud flat subject to environmental disturbance by organic enrichment. *Marine Ecology Progress Series* 63, 147–156.
- Wells G.P. (1962) The lugworms of the Southern cold temperate zone (Arenicolidae, Polychaeta). Proceedings of the Zoological Society of London 140, 121–159.
- Woodin S.A. (1999) Shallow water benthic ecology: a North American perspective of sedimentary habitats. *Australian Journal of Ecology* 24, 291–301.
- Zaixso H.E., Lizarralde Z., Pastor C., Gómez Simes E., Romanello E. and Pagnoni G. (1998) Spatial distribution of subtidial macrozoobenthos from San José Gulf (Chubut, Argentina). *Revista de Biología Marina y Oceanografía* 33, 43–72.

#### and

Zar J.H. (1999) Biostatistical analysis. New York: Prentice-Hall, Inc.

#### Correspondence should be addressed to:

M.M. Mendez

Grupo de Ecología en Ambientes Costeros Centro Nacional Patagónico (CENPAT-CONICET) Boulevard Brown 2915 (U9120ACD) Puerto Madryn Argentina email: mendez@cenpat.edu.ar